

This course is ideal for learning simple virtual CM methods or refresh and refine your knowledge or skills; and this course may qualify for professional PDH, LU or CEU's

This course is equivalent to 30 PDH, 30 LU hours or 3 CEU's



COURSE OBJECTIVES

This course emphasizes working on small residential and commercial new, remodel or improvement projects.

As a minimum, students successfully completing this course will:

- Learn four essential phases used for managing any size construction or improvement projects (Planning and Resources, Costing and Contracting, Work Performance, and Making Payments).
- Learn how to use virtual applications to save time, money and go green.
- Recognize the importance of using Check Lists for Planning and Job Costing.
- Learn about the terms and documents used during the construction process thru project completion.
- Understand how the RFP (Request for Proposal) and bidding process works.
- Learn how protect a property against liens and pay for performance.
- Recognize the importance of using the internet to manage building construction projects

1. Login to Constructionplace.com

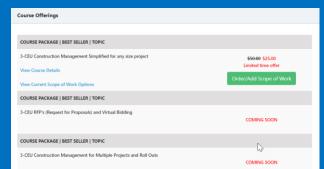


GETTING STARTED

2. Select Courses and Training > Course Offerings



3. Order Course/Select and add a **Scope of Work**



4. Open My Courses and open icons as directed in the lessons

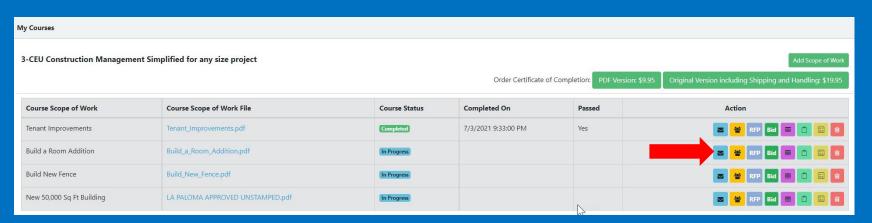


4. Down Load Course Text Book Publications and Work Sheets

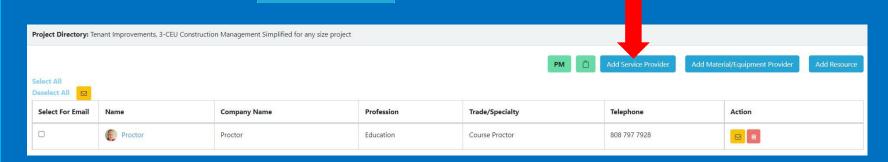
Self Help • Publications • Worksheets • Glossary • Planning Projects

COURSE COMMUNICATION AND GRADING

1. In My Courses lesson icons are in the Action column and the Course Scope of Work file can be printed for easy reference during the course. Use the Message Icon to Message the Course Examiner for any questions during the curse.



2. All projects must have a **Project Directory** of people/companies working on their project with up to date contact/credential information. For this course select and add **Proctor** from Add Service Provider



3. Upon completing all lessons you will receive a 40 (10 per lession) multiple choice exam. Five correct answers from each section are needed to pass. No letter grades will be issued (pass or fail only).

LESSON 1 PLANNING AND RESOURCES

STUDY GUIDE AND WHERE TO FIND IT



MAKE AND MAINTAIN A PROJECT DIRECTORY



SCREENING AND HIRING PROFESSIONALS



PLANNING YOUR PROJECT



GLOSSARY

LESSON 1 – PLANNING AND RESOURCES

STUDY GUIDE AND WHERE TO FIND IT

Topic	Constructionplace.com	Construction Management Made Easy	Construction Like Sushi Pages	Work Sheets
Project Directory Important 1st Step	Add Proctor Add Service Provider to your course Project Directory. You can contact the Proctor via email	Pages 33 to 34		
Construction Definitions	Glossary For Reference Only Open as needed for Reference at bottom of all site pages	Pages 94 to 113	Pages 69 to 89	
Building Planners Checklist	Select resources needed from you Scope of Work	Pages 41 to 44 Pages 87 to 89	Pages 10 to 16	1.1
Hiring Resources	Select resources needed from you Scope of Work	Pages 8 to 10 Pages 48 to 57	Pages 18 to 26	1.2

LESSON 2 COSTING AND CONTRACTING

STUDY GUIDE AND WHERE TO FIND IT



PROJECT COSTING WITH GENERAL REQUIREMENTS




BID ON PROJECTS



REQUEST BIDS





LESSON 2 – COSTING AND CONTRACING

STUDY GUIDE AND WHERE TO FIND IT

Topic	Constructionplace.com	Construction Management Made Easy	Construction Like Sushi	Work Sheets
Create and Send RFPs	Create and Send an RFP for your scope of work to the Proctor from Add Service Provider	Pages 64 and 72	Page 27 to 37	2.1
Costing, Budgeting and Understanding Contingency	Add units, estimated unit quantities and costs from your scope of work for a Total Project Cost YOU WILL USE THIS VALUE IN LESSON 4	Pages 38 to 44		
Bid Proposal and Agreement	Bid Create and send a Bid to the Proctor from	Pages 58 to 59 Pages 61 to 72	Pages 42 to 48	2.3, 2.3a, 2.4

Insurance to Limit

To Bond or not to Bond

Add Service Provider

questions Message the Proctor.

Read Only

Message the **Course Examiner** for questions **Read Only**

for your scope of work. For any

Pages 46 to 48

Page 45

LESSON 3 WORK PERFORMANCE

STUDY GUIDE AND WHERE TO FIND IT



PRE
CONSTRUCTION
MEETING
AGENDA



PRE CONSTRUCTION CHECK LIST



WORK REPORT

LESSON 3 – WORK PERFORMANCE STUDY GUIDE AND WHERE TO FIND IT

Topic	Constructionplace.com	Construction Management Made Easy	Construction Like Sushi	Work Sheets
Pre-Construction Meeting Agenda	Read Only Message the Examiner for questions	Page 73		3.1
Pre-Construction Check List for Contractors and Owner Builders	Read Only Message the Examiner for questions	Page 86		
Open Work Report	Select and Add the Proctor from Add Service Provider			
Documenting work performance and progress using a Work Report	Using your imagination for a typical day for your Scope of Work complete one report	Page 74	Pages 57 to 60	3.2, 3.3

LESSON 4 MAKING PAYMENTS

STUDY GUIDE AND WHERE TO FIND IT



PAYING FOR PERFORMANCE



PROTECTING PROPERTY AGAINST LIENS



PROJECT COSTING WITH GENERAL REQUIREMENTS



PRELIMINARY LIEN NOTICE TRACKING

LESSON 4 – MAKING PAYMENTS

STUDY GUIDE AND WHERE TO FIND IT

Completion

Topic	Constructionplace.com	Construction Management Made Easy	Construction Like Sushi	Work Sheets
Open Schedule of Values	Select and Add the Proctor from Add Service Provider	Page 73 to 74	Page 67	4.6
Paying for Performance	Use the Total Project Cost from LESSON 2 for the Scheduled Value. Use 10% Retainage and 50% Percent Complete to calculate the 1st payment. Add more payments if you like.			
Protecting Property against liens	Read Only Message the Course Examiner for questions	Pages 81 to 85	Pages 61 to 67	4.1, 4.2, 4.3, 4.4
Preliminary Lien Notice Tracking	Read Only Message the Course Examiner for questionsE		Page 67	4.5
Confirm Course		You will receive your return.	exam for comp	oletion and

Send a Message to the Course Examiner saying "All lessons

